ALWAYS

Wear appropriate personal protective equipment (PPE).

CRUSADER Dishwashing

PRE-CLEAN

and ensure correct operating

Wash 55-70°C Rinse 82-90°C

Scrape food from crockery into bin.

PRE-RINSE

Rinse with clean

RACK

Load cutlery into

Rack plates in same

Empty cups and load upside down.

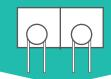
Do not overload

WASHING AND RINSING

Choose a dishwash product relevant to water hardness.

Switch on dosing equipment (if fitted).

Check sufficient product is in chemical drums.



STACKING

Crockery must be dry before stacking.



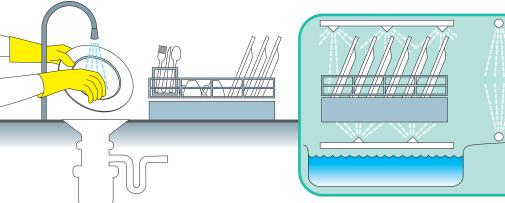
Switch off and drain

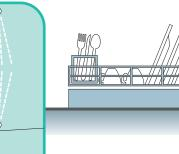
Remove and empty scrap tray. Remove curtain and filter plate then clean the interior surfaces thoroughly with a Leave for 30 seconds then wipe with a

Spray sanitiser onto wipe the door and hood seals, as they are prone to bacterial

Allow to air dry with the door open.







WASH RINSE DESCALE DESTAIN SANITISE

EVANS CRUSADER PRODUCTS WILL CLEAN CROCKERY AND UTENSILS AND WILL ALSO MAINTAIN YOUR MACHINE



Choice of Dishwash detergent to meet your requirements.



Choice of Rinse Aid to complement your preferred dishwash.



To maintain your machine. Removes: limescale and heavy soiling.



Removes stains and built-up protein deposits.



Use to sanitise the interior and exterior surfaces of your dishwash machine.







